







Meet the EX!

Perfect blend of aesthetics, quality and function



EX 401 *Acrylic front panel *Visible supporting *Faucet FCT02



The special acrylic front panel with without handle can be easly cleand for total hygiene



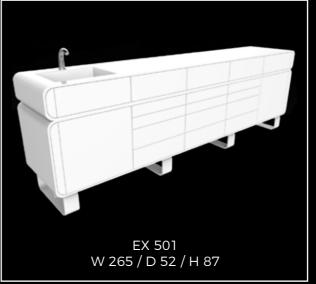
The modular nature of **EXCLUSIVE SERIES** offers a wide variety of solutions that perfectly fit into any dental practice office.



EX Series can be fit in every practice room. Can be extended up to 6 module, even can be corner modul.













Rigorous and Brave




ER! is adaptable expandable, and as flexible as you like. In addition to a wide range of modules and accessories available in the catalogue, ER! can be customised in shape, colours, and setups. Really meets any requirement.



Essential shapes, bold design, vigorous signs.

ER! ground breaking design is like nothing before or since. ER! series has glass or acrylic front panel with push-open drawer system.





VRD WF01 *PUSH OPEN DRAWERS *COLOUR RAL: 1018 *FAUCET: FCT 01 *TOP: CORIAN *W 205 / D 53 / H 87 cm


An Elegant Look

VRD SERIES has metal front panels and is characterised by a wide range of accessories and RAL colour to meet all operational needs of a dental practice rooms. The drawers can be provided with handles or the 'push-pull' opening system.

VRD Series has two different supporting systems: Metal frame with visible feet and wall fastening.









VRD WF02

*HANDLE VRD 32001 *FAUCET FCT 03 *CORIAN TOP COLOR RAL 6018 - W 201 / D 53 / H 87 cm VRD C02

*HANDLE VRD 19201 *FAUCET FCT 01 *GLASS TOP COLOR RAL 9016 - W 201 / D 53 / H 87 cm





As in the other series, there are 3 different worktop options in the VRD series.

Corian

Glass

Compact Laminate







LCS is a furniture line with a essential style and plain. That combines ergonomic charunits with clear cut and meticulous shapes.

In addition to the furniture for basic dental practices, it is also available in a specific version especially conceived for the sterilisation rooms and labs.

LCS series organised by flat surfaces have a great aesthetic impact and convey the image of a dental office.



LCS series can be provided with curved aluminium handles. All its components have been designed for easy assembly and easy clean.

LCS furniture line that has been produced for over seven years now and has thus become a reliable and affordable furniture line.

NEW LINE FOR THE LCS SERIES

You Can Match
The Color With
Your Dental Unit Color







LCS Cartoon (can be painting with high resolution images)
Push open drawers *Glass Top *Faucet FCT 01 * W201 / D57 / H87cm

CS 01 with OX01-C Handle VRD19201 *Corian Top *Faucet FCT 01 *Color Ral5015 * W 201 / D 57 / H 87 cm





WAC 01 Dispanser wall cabinet hole for Gloves, Napkin, Mask Cup bord

Dimensions: 1000x320x420 (wxdxh) custom design available





WAC 02 Storage wall cabinet Without Dispanser 1 Shelf for storage

Dimensions: 1000x320x420 (wxdxh) custom design available





WAC 03
Dispanser wall cabinet
With Dispanser hole for
Gloves, Napkin, Mask Cup bord, automatic soap dispanser

Dimensions: 530x140x530 (wxdxh)

In the sterilization area, corian or stainless steel top and baseboards gives you maximum hygiene.

Wall cabinets helps you for keep your instruments sterile.

Thanks to VeraColumn! It helps you to storage your autoclave and sealing machine.















THE **IMPORTANT** THING FOR YOUR CLINIC



OX 01-G W 500 / D 460 / H 780



OX 01-C W 500 / D 460 / H 780



OX 01-PA W 500 / D 460 / H 780



OX 02-G W 500 / D 460 / H 780



OX 02-C W 500 / D 460 / H 780



OX 03 W 500 / D 460 / H 780



OX 04 W 500 / D 460 / H 780



OX 05 W 500 / D 460 / H 580



OX 06 W 500 / D 460 / H 580

OX 09 W?/D460/H780



- · WORKBENCH
- PLASTER CABINETS
- · POLISHING

Excellent

We pay special attention to the optimal work flow and layout of this space, easily the most important room in any laboratory and often the most technically complex.
























WB is most complete range of furniture for laboratories currently available on the market. It has been constantly improved and extended over the years and now is the landmark for the advanced dental technician. The entire range is made from electro-galvanized steel sheet.

WB Series has various colours from RAL epoxy colour. WB series is guaranteed for 5 years against rust, 1 year on systems and is supplied with EC Conformity Declaration.






VeraBox is the workstation that protects your health and is ideal for working with plaster and metal.

Outstanding features include the large working area, the silenced 0.8 KW blower motor with two suction points, LED daylight lamp and adjustable air pressure.























WB series can be designed like an island. On this workbench, 4 persons can work easily. You can put your furnace and other equipment.













VeraPolish

Is equipped with a double shaft brush with high functionality, an high polisher performance, a silent suction system with high functionality, a lamp with high colour rendering, a polycarbonate protection with a central plexiglas plate.





VeraBox Mini

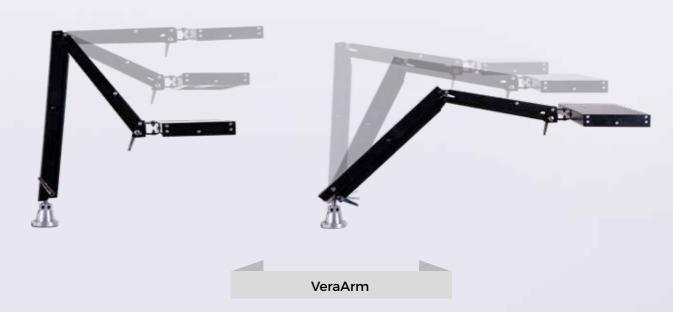
Is small and useful, VeraBox mini has a vacuum connection and day light led lamp. Spiral air gun. And wood working area.
























Notice: Colour can be seen different due to printing. Veradenta reserves the right to change colours and models.





